KOHLER

Model: KG50

190-600 V

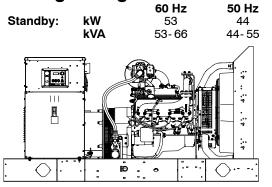
Gas



EPA-Certified for 60 Hz Stationary Emergency Applications

EPA certification not applicable at 50 Hz

Ratings Range



Generator Set Ratings

Standard Features

- Kohler Co. provides one-source responsibility for the generating system and accessories.
- The generator set and its components are prototype-tested, factory-built, and production-tested.
- The 60 Hz generator set offers a UL 2200 listing.
- The generator set accepts rated load in one step.
- The 60 Hz generator set meets NFPA 110, Level 1, when • equipped with the necessary accessories and installed per NFPA standards.
- A one-year limited warranty covers all generator set systems and components. Two- and five-year extended limited warranties are also available.
- Alternator features:
 - The unique Fast-Response® X excitation system delivers excellent voltage response and short-circuit capability using a rare-earth, permanent magnet (PM)-excited alternator.
 - The brushless, rotating-field alternator has broadrange reconnectability.

				Natural Gas 130°C Rise Standby Rating		LP Gas 130°C Rise Standby Rating	
Alternator	Voltage	Ph	Hz	kW/kVA	Amps	kW/kVA	Amps
	120/208	3	60	53/66	184	53/66	184
	127/220	3	60	53/66	174	53/66	174
	120/240	3	60	53/66	159	53/66	159
	120/240	1	60	53/53	221	53/53	221
	139/240	3	60	53/66	159	53/66	159
	220/380	3	60	53/66	101	53/66	101
	277/480	3	60	53/66	80	53/66	80
	347/600	3	60	53/66	64	53/66	64
4P8X	110/190	3	50	44/55	168	44/55	168
	115/200	3	50	44/55	159	44/55	159
	120/208	3	50	44/55	153	44/55	153
	110/220	3	50	44/55	145	44/55	145
	110/220	1	50	44/44	200	44/44	200
	220/380	3	50	44/55	84	44/55	84
	230/400	3	50	44/55	80	44/55	80
	240/415	3	50	44/55	77	44/55	77
	120/208	3	60	53/66	184	53/66	184
	127/220	3	60	53/66	174	53/66	174
	120/240	3	60	53/66	159	53/66	159
	120/240	1	60	53/53	221	53/53	221
	139/240	3	60	53/66	159	53/66	159
	220/380	3	60	53/66	101	53/66	101
	277/480	3	60	53/66	80	53/66	80
40107	347/600	3	60	53/66	64	53/66	64
4P10X	110/190	3	50	44/55	168	44/55	168
	115/200	3	50	44/55	159	44/55	159
	120/208	3	50	44/55	153	44/55	153
	110/220	3	50	44/55	145	44/55	145
	110/220	1	50	44/44	200	44/44	200
	220/380	3	50	44/55	84	44/55	84
	230/400	3	50	44/55	80	44/55	80
	240/415	З	50	44/55	77	44/55	77
40.02	120/240	1	60	53/53	221	53/53	221
4Q8X	110/220	1	50	44/44	200	44/44	200
4010	120/240	1	60	53/53	221	53/53	221
4Q10X –	110/220	1	50	44/44	200	44/44	200

RATINGS: All three-phase units are rated at 0.8 power factor. All single-phase units are rated at 1.0 power factor. *Standby Ratings*: The standby rating is applicable to varying loads for the duration of a power outage. There is no overload capability for this rating. Ratings are in accordance with ISO-8528-1 and ISO-3046-1. For limited running time and continuous ratings, consult the factory. Obtain technical information bulletin (TIB-101) for ratings guidelines, complete ratings definitions, and site condition derates. The generator set manufacturer reserves the right to change the design or specifications without notice and without any obligation or liability whatsoever. For dual fuel engines, use the natural gas ratings for both the primary and secondary fuels.

Alternator Specifications

Specifications	Alternator	
Manufacturer	Kohler	
Туре	4-Pole, Rotating-Field	
Exciter type	Brushless, Rare-Earth Permanent Magnet	
Leads: quantity, type		
4P8X, 4P10X	12, Reconnectable	
4Q8X, 4Q10X	4, 110- 120/220- 240 V	
Voltage regulator	Solid State, Volts/Hz	
Insulation:	NEMA MG1	
Material	Class H	
Temperature rise	130°C, Standby	
Bearing: quantity, type	1, Sealed	
Coupling	Flexible Disc	
Amortisseur windings	Full	
Voltage regulation, no-load to full-load	Controller Dependent	
One-step load acceptance	100% of Rating	
Unbalanced load capability	100% of Rated Standby Current	
Peak motor starting kVA:	(35% dip for voltages below)	
480 V, 400 V 4P8X (12 lead)	255 (60 Hz), 215 (50 Hz)	
480 V, 400 V 4P10X (12 lead)	275 (60 Hz), 220 (50 Hz)	
240 V, 220 V 4Q8X (4 lead)	120 (60 Hz), 96 (50 Hz)	
240 V, 220 V 4Q10X (4 lead)	144 (60 Hz), 121 (50 Hz)	

- The unique Fast-Response® X excitation system delivers excellent voltage response and short-circuit capability using a rare-earth, permanent magnet (PM)-excited alternator.
- The brushless, rotating-field alternator has broadrange reconnectability.
- NEMA MG1, IEEE, and ANSI standards compliance for temperature rise and motor starting.
- Sustained short-circuit current of up to 300% of the rated current for up to 10 seconds.
- Sustained short-circuit current enabling downstream circuit breakers to trip without collapsing the alternator field.
- Self-ventilated and dripproof construction.

Application Data

Engine

Engine Specifications	60 Hz	50 Hz
Manufacturer	Kohler	
Engine: model, type	KG620	8 6.2 L
	Natural A	spiration
Cylinder arrangement	V	-8
Displacement, L (cu. in.)	6.2 (378)
Bore and stroke, mm (in.)	101.6 x 95.25 (4.00 x 3.75)	
Compression ratio	10.5:1	
Rated rpm	1800	1500
Max. power at rated rpm, kW (HP)	77.0 (103)	64.3 (86)
Cylinder head material	Cast Aluminum	
Piston type and material	High Silicon Aluminum	
Crankshaft material	Cast Iron	
Valve (exhaust) material	Forged Steel	
Governor type	ernor type Electronic	
Frequency regulation, no-load to full-load	Isochronous	
Frequency regulation, steady state	±1.0%	
Frequency	Fixed	
Air cleaner type, all models	Dry	

Exhaust

Exhaust System	60 Hz	50 Hz
Exhaust manifold type	Dry	
Exhaust flow at rated kW, m ³ /min. (cfm)	11.7 (414)	9.8 (345)
Exhaust temperature at rated kW, dry exhaust, °C (°F)	677 (1250)	
Maximum allowable back pressure, kPa (in. Hg) Exhaust outlet size at engine hookup,	10.2	(3.0)
mm (in.)	76 (3.	0) OD

Engine Electrical

Engine Electrical System	60 Hz	50 Hz	
Ignition system	Electronic, Distributor		
Ignition system	nition system Electronic		
Battery charging alternator:			
Ground (negative/positive)	Negative		
Volts (DC)	12		
Ampere rating	130		
Starter motor rated voltage (DC)	12		
Battery, recommended cold cranking amps (CCA):			
Qty., rating for - 18°C (0°F)	1,6	30	
Battery voltage (DC)	1:	2	

Fuel

Fuel System	60 Hz	50 Hz
Fuel type	Natural Gas, LP Gas, or Dual Fuel	
Fuel supply line inlet	1 N	PTF
Natural gas fuel supply pressure, kPa (in. H ₂ O)	1.74-2.74 (7-11)	
LPG vapor withdrawal fuel supply pressure, kPa (in. H ₂ O) Dual fuel engine, LPG vapor withdrawal	1.24-2.74 (5-11)	
fuel supply pressure, kPa (in. H_2O)	1.24 (5)	
Fuel Composition Limits *	Nat. Gas	LP Gas
Methane, % by volume	90 min.	_
Ethane, % by volume	4.0 max.	
Propane, % by volume	1.0 max.	85 min.
Propene, % by volume	0.1 max.	5.0 max.
C ₄ and higher, % by volume	0.3 max.	2.5 max.
Sulfur, ppm mass	25 max.	
Lower heating value, MJ/m ³ (Btu/ft ³), min.	33.2 (890)	84.2 (2260)

* Fuels with other compositions may be acceptable. If your fuel is outside the listed specifications, contact your local distributor for further analysis and advice.

Lubrication

Lubricating System	60 Hz	50 Hz
Туре	Full Pressure	
Oil pan capacity, L (qt.) §	5.7 (6.0)	
Oil pan capacity with filter, L (qt.) §	7.1 (7.5)	
Oil filter: quantity, type §	1, Cartridge	

§ Kohler recommends the use of Kohler Genuine oil and filters.

Cooling

oooning		
Radiator System	60 Hz	50 Hz
Ambient temperature, °C (°F) *	50 (122)	
Engine jacket water capacity, L (gal.)	7.3 (1.93)	
Radiator system capacity, including		
engine, L (gal.)	20.8	(5.5)
Engine jacket water flow, Lpm (gpm)	129 (34.1)	108 (28.5)
Heat rejected to cooling water at rated		
kW, dry exhaust, kW (Btu/min.)	61.7 (3510)	53.3 (3030)
Water pump type	Centrifugal	
Fan diameter, including blades, mm (in.)	533 (21)	
Fan, kWm (HP)	2.2 (2.9)	1.3 (1.7)
Max. restriction of cooling air, intake and discharge side of radiator, kPa (in. H ₂ O)	0.125 (0.5)	
* Enclosure with enclosed silencer reduces ambient temperature		

 Enclosure with enclosed silencer reduces ambient temperature capability by 5°C (9°F).

Operation Requirements

operation negationente		
Air Requirements	60 Hz	50 Hz
Radiator-cooled cooling air,		
m ³ /min. (scfm) †	136 (4800)	113 (4000)
Combustion air, m ³ /min. (cfm)	4.6 (163)	3.9 (136)
Heat rejected to ambient air:		
Engine, kW (Btu/min.)	30.9 (1760)	26.5 (1510)
Alternator, kW (Btu/min.)	7.7 (440)	6.9 (390)
\ddagger Air density = 1.20 kg/m ³ (0.075 lbm/ft ³)		

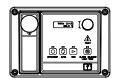
Fuel Consumption ‡		60 Hz	50 Hz	
Natural Gas, m ³ /hr. (cfh) at % load		Standby Ratings		
100%		24.9 (879)	20.4 (721)	
75%		19.7 (696)	14.8 (524)	
50%		13.9 (490)	9.8 (345)	
25%		7.9 (277)	5.8 (204)	
LP Gas, m ³ /hr. (cfh) at %	6 load	Standby Ratings		
100%		9.5 (337)	8.5 (300)	
75%		7.6 (267)	5.7 (199)	
50%		5.1 (178)	4.2 (146)	
25%		3.2 (113)	2.7 (96)	
‡ Nominal fuel rating:	Natural gas, 3	7 MJ/m ³ (1000	Btu/ft. ³)	

LP vapor, 93 MJ/m³ (2500 Btu/ft.³)

LP vapor conversion factors:

8.58 ft.³ = 1 lb. 0.535 m³ = 1 kg. 36.39 ft.³ = 1 gal.

Controllers



APM402 Controller

Provides advanced control, system monitoring, and system diagnostics for optimum performance and compatibility.

- Digital display and menu control provide easy local data access
- Measurements are selectable in metric or English units
- Remote communication thru a PC via network or serial configuration
- Controller supports Modbus® protocol
- Integrated hybrid voltage regulator with ±0.5% regulation
- Built-in alternator thermal overload protection

• NFPA 110 Level 1 capability

Refer to G6-161 for additional controller features and accessories.

KOHLER

KOHLER CO., Kohler, Wisconsin 53044 USA Phone 920-457-4441, Fax 920-459-1646 For the nearest sales and service outlet in the US and Canada, phone 1-800-544-2444 KOHLERPower.com

Standard Features

- Alternator Protection
- Battery Rack and Cables
- Electronic, Isochronous Governor
- Gas Fuel System (includes fuel mixer, electronic secondary gas • regulator, gas solenoid valve, and flexible fuel line between the engine and the skid-mounted fuel system components)
- Integral Vibration Isolation
- Local Emergency Stop Switch •
- **Oil Drain Extension** •
- Operation and Installation Literature •

Available Options

Approvals and Listings

- CSA Approval
- IBC Seismic Certification
- UL 2200 Listing
- Hurricane Rated Enclosure

Enclosed Unit

- Sound Enclosure (with enclosed critical silencer)
- Weather Enclosure (with enclosed critical silencer)

Open Unit

- Exhaust Silencer, Critical (kit: PA-352663) \Box
- Flexible Exhaust Connector, Stainless Steel

Fuel System

- Dual Fuel NG/LPG (automatic changeover)
- Flexible Fuel Line
- (required when the generator set skid is spring mounted)
- Fuel Filter Kit

Controller

- Common Fault Relay
- Two Input/Five Output Module
- Remote Annunciator Panel
- Remote Emergency Stop
- 🗋 Run Relav
- Manual Speed Adjust

Cooling System

- Block Heater, 1500 W, 110-120 V
- Required for ambient temperatures below 10°C (50°F)
- Radiator Duct Flange

Electrical System

- Alternator Strip Heater
- Battery
- Battery Charger
- Battery Charger Temperature Compensation
- Battery Heater
- Line Circuit Breaker (NEMA1 enclosure)
- $\overline{\Box}$ Line Circuit Breaker with Shunt Trip (NEMA1 enclosure)

Miscellaneous

- Air Cleaner Restrictor Indicator
- Certified Test Report
- ō Engine Fluids (oil and coolant) Added
- Rated Power Factor Testing
- **Rodent Guards**
 - Open Unit Accessory Kit (stone guards, radiator duct flange, flexible exhaust)


Literature

- General Maintenance
- **NFPA 110**
- Overhaul
- Production

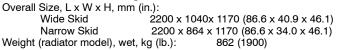
Warranty

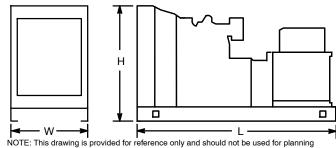
- 2-Year Basic Limited Warranty
- 5-Year Basic Limited Warranty
- 5-Year Comprehensive Limited Warranty

Other Options



Dimensions and Weights





NOTE: This drawing is provided for reference only and should not be used for planning installation. Contact your local distributor for more detailed information.

DISTRIBUTED BY:

© 2018, 2019 by Kohler Co. All rights reserved.