

Model: 400REOZJ

208-600 V

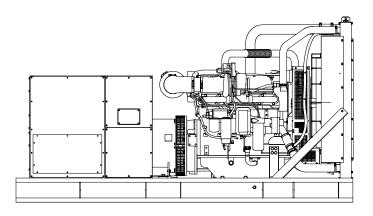
Diesel



Tier 3 EPA-Certified for Stationary Emergency Applications

Ratings Range

		60 HZ
Standby:	kW	315-400
•	kVA	394-500
Prime:	kW	285-365
	kVA	356-456



Standard Features

- Kohler Co. provides one-source responsibility for the generating system and accessories.
- The generator set and its components are prototype-tested, factory-built, and production-tested.
- The 60 Hz generator set offers a UL 2200 listing.
- The generator set accepts rated load in one step.
- The 60 Hz emergency generator set meets NFPA 110, Level 1, when equipped with the necessary accessories and installed per NFPA standards.
- A one-year limited warranty covers all generator set systems and components. Two- and five-year extended limited warranties are also available.
- Alternator features:
 - The pilot-excited, permanent magnet (PM) alternator provides superior short-circuit capability.
 - The brushless, rotating-field alternator has broadrange reconnectability.
- Other features:
 - Kohler designed controllers for one-source system integration and remote communication. See Controllers on page 3.
 - The low coolant level shutdown prevents overheating (standard on radiator models only).
 - Integral vibration isolation eliminates the need for under-unit vibration spring isolators.
 - An electronic, isochronous governor delivers precise frequency regulation.
 - Multiple circuit breaker configurations.

Generator Set Ratings

					Rise Rating	130°C Standby		125°C Prime		105°C Prime	
Alternator	Voltage	Ph	Hz	kW/kVA	Amps	kW/kVA	Amps	kW/kVA	Amps	kW/kVA	Amps
	120/208	3	60	400/500	1388	380/475	1318	365/456	1266	345/432	1197
	127/220	3	60	400/500	1312	390/488	1279	365/456	1197	355/444	1165
41/4001	139/240	3	60	400/500	1203	400/500	1203	365/456	1098	365/456	1098
4M4021	220/380	3	60	315/394	598	315/394	598	285/356	541	285/356	541
	240/416	3	60	400/500	694	380/475	659	365/456	633	345/431	599
	277/480	3	60	400/500	601	400/500	601	365/456	549	365/456	549
	120/208	3	60	400/500	1388	400/500	1388	365/456	1266	365/456	1266
	127/220	3	60	400/500	1312	400/500	1312	365/456	1197	365/456	1197
5M4027	139/240	3	60	400/500	1203	400/500	1203	365/456	1098	365/456	1098
3IVI4U27	220/380	3	60	400/500	760	400/500	760	365/456	693	365/456	693
	240/416	3	60	400/500	694	400/500	694	365/456	633	365/456	633
	277/480	3	60	400/500	601	400/500	601	365/456	549	365/456	549
	120/208	3	60	400/500	1388	400/500	1388	365/456	1266	365/456	1266
	127/220	3	60	400/500	1312	400/500	1312	365/456	1197	365/456	1197
EM4000	139/240	3	60	400/500	1203	400/500	1203	365/456	1098	365/456	1089
5M4028	220/380	3	60	400/500	760	400/500	760	365/456	693	365/456	693
	240/416	3	60	400/500	694	400/500	694	365/456	633	365/456	633
	277/480	3	60	400/500	601	400/500	601	365/456	549	365/456	549
4M4266	347/600	3	60	400/500	481	400/500	481	365/456	439	365/456	439
5M4272	347/600	3	60	400/500	481	400/500	481	365/456	439	365/456	439

RATINGS: All three-phase units are rated at 0.8 power factor. Standby Ratings: The standby rating is applicable to varying loads for the duration of a power outage. There is no overload capability for this rating. Prime Power Ratings: At varying load, the number of generator set operating hours is unlimited. A 10% overload capacity is available for one hour in twelve. Ratings are in accordance with ISO-8528-1 and ISO-3046-1. For limited running time and continuous ratings, consult the factory. Obtain technical information bulletin (TIB-101) for ratings guidelines, complete ratings definitions, and site condition derates. The generator set manufacturer reserves the right to change the design or specifications without notice and without any obligation or liability whatsoever.

G5-354 (400REOZJ) 4/18g

Alternator Specifications

		, atomator (
Specifications		Alternator
Туре		4-Pole, Rotating-Field
Exciter type		Brushless, Permanent- Magnet, Pilot Exciter
Leads: quantity, ty	уре	12, Reconnectable
Voltage regulator		Solid State, Volts/Hz
Insulation:		NEMA MG1
Material		Class H, Synthetic, Nonhygroscopic
Temperature	rise	130°C, 150°C Standby
Bearing: quantity, type		1, Sealed
Coupling		Flexible Disc
Amortisseur windings		Full
Rotor balancing		125%
Voltage regulation	n, no-load to full-load	Controller Dependent
One-step load acceptance		100% of Rating
Unbalanced load capability		100% of Rated Standby Current
Peak motor starting kVA:		(35% dip for voltages below)
480 V	4M4021 (12 lead)	1350
480 V	5M4027 (12 lead)	1550
480 V 600 V	5M4028 (12 lead) 4M4266 (4 lead)	1800 1300
000 V	41V14200 (4 leau)	1300

5M4272 (4 lead)

1750

- NEMA MG1, IEEE, and ANSI standards compliance for temperature rise and motor starting.
- Sustained short-circuit current of up to 300% of the rated current for up to 10 seconds.
- Sustained short-circuit current enabling downstream circuit breakers to trip without collapsing the alternator field.
- Self-ventilated and dripproof construction.
- Superior voltage waveform from a two-thirds pitch stator and skewed rotor.
- Brushless alternator with brushless pilot exciter for excellent load response.

Application Data

Engine

600 V

John Deere
6135HF485
4-Cycle, Turbocharged, Charge Air-Cooled
6, Inline
13.5 (824)
132 x 165 (5.2 x 6.5)
16.0:1
594 (1950)
7, Replaceable Insert
1800
460 (617)
Forged Steel
Nickel-Chromium Head
Chromium-Silicone Stem
JDEC Electronic L15
Isochronous
±0.25%
Fixed
Dry

Exhaust

Exhaust System	
Exhaust manifold type	Dry
Exhaust flow at rated kW, m ³ /min. (cfm)	81 (2860)
Exhaust temperature at rated kW, dry exhaust, °C (°F)	471 (880)
Maximum allowable back pressure, kPa (in. Hg)	Min. 4 (1.2) Max. 10 (3.0)
Engine exhaust outlet size, mm (in.)	See ADV drawing

Engine Electrical

Engine Electrical System	
Battery charging alternator:	
Ground (negative/positive)	Negative
Volts (DC)	24
Ampere rating	60
Starter motor rated voltage (DC)	24
Battery, recommended cold cranking amps (CCA):	
Qty., CCA rating each	Two, 950
Battery voltage (DC)	12

Fuel

Fuel System	
Fuel supply line, min. ID, mm (in.)	13 (0.50)
Fuel return line, min. ID, mm (in.)	10 (0.38)
Max. lift, fuel pump: type, m (ft.)	Electronic 2.1 (6.8)
Max. fuel flow, Lph (gph)	196.5 (51.9)
Max. return line restriction, kPa (in. Hg)	35 (10.3)
Fuel prime pump	Electronic
Fuel filter	
Secondary	2 Microns @ 98% Efficiency
Primary	10 Microns
Water Separator	Yes
Recommended fuel	#2 Diesel

Lubrication

Lubricating System	
Туре	Full Pressure
Oil pan capacity, L (qt.) §	40.0 (42.3)
Oil pan capacity with filter, L (qt.) §	42.0 (44.4)
Oil filter: quantity, type §	1, Cartridge
Oil cooler	Water-Cooled

 \S $\;$ Kohler recommends the use of Kohler Genuine oil and filters.

Application Data

Cooling

Radiator System	
Ambient temperature, °C (°F)*	50 (122)
Engine jacket water capacity, L (gal.)	18 (4.8)
Radiator system capacity, including engine, L (gal.)	67.2 (17.8)
Engine jacket water flow, Lpm (gpm)	469 (124)
Heat rejected to cooling water at rated kW, dry exhaust, kW (Btu/min.)	231 (13148)
Heat rejected to air charge cooler at rated kW, dry exhaust, kW (Btu/min.)	122 (6944)
Water pump type	Centrifugal
Fan diameter, including blades, mm (in.)	965 (38)
Fan, kWm (HP)	18 (24)
Max. restriction of cooling air, intake and discharge side of radiator, kPa (in. $\rm H_2O$)	0.125 (0.5)

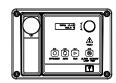
 * Enclosure with internal silencer reduces ambient temperature capability by 5°C (9°F).

Operation Requirements

Air Requirements	
Radiator-cooled cooling air, m³/min. (scfm)†	651 (23000)
Cooling air required for generator set when equipped with city water cooling or remote radiator, based on 14°C (25°F) rise, m³/min. (cfm)†	312 (11004)
Combustion air, m ³ /min. (cfm)	34 (1201)
Heat rejected to ambient air:	
Engine, kW (Btu/min.)	87 (4952)
Alternator, kW (Btu/min.)	40 (2277)
† Air density = 1.20 kg/m ³ (0.075 lbm/ft ³⁾	

Fuel Consumption	
Diesel, Lph (gph) at % load	Standby Rating
100%	115.7 (30.6)
75%	83.8 (22.1)
50%	57.9 (15.3)
25%	31.9 (8.4)
Diesel, Lph (gph) at % load	Prime Rating
100%	101.3 (26.8)
75%	75.1 (19.8)
50%	52.1 (13.8)
25%	29.6 (7.8)

Controllers



APM402 Controller

Provides advanced control, system monitoring, and system diagnostics for optimum performance and compatibility.

- Digital display and menu control provide easy local data access
- Measurements are selectable in metric or English units
- Remote communication thru a PC via network or serial configuration
- Controller supports Modbus® protocol
- Integrated hybrid voltage regulator with ±0.5% regulation
- Built-in alternator thermal overload protection
- NFPA 110 Level 1 capability

Refer to G6-161 for additional controller features and accessories.




Decision-Maker® 550 Controller

Provides advanced control, system monitoring, and system diagnostics with remote monitoring capabilities.

- Digital display and keypad provide easy local data access
- Measurements are selectable in metric or English units
- Remote communication thru a PC via network or modem configuration
- Controller supports Modbus® protocol
- Integrated voltage regulator with ±0.25% regulation
- Built-in alternator thermal overload protection
- NFPA 110 Level 1 capability

Refer to G6-46 for additional controller features and accessories.



Decision-Maker® 6000 Paralleling Controller

Provides advanced control, system monitoring, and system diagnostics with remote monitoring capabilities for paralleling multiple generator sets.

- Paralleling capability with first-on logic, synchronizer, kW and kVAR load sharing, and protective relays
- Digital display and keypad provide easy local data access
- Measurements are selectable in metric or English units
- Remote communication thru a PC via network or modem configuration
- Controller supports Modbus® protocol
- Integrated voltage regulator with ±0.25% regulation
- Built-in alternator thermal overload protection
- NFPA 110 Level 1 capability

Refer to G6-107 for additional controller features and accessories.

Modbus® is a registered trademark of Schneider Electric.



Battery Heater

☐ Line Circuit Breaker (NEMA type 1 enclosure)

☐ Line Circuit Breaker with Shunt Trip (NEMA type 1 enclosure)

KOHLER CO., Kohler, Wisconsin 53044 USA Phone 920-457-4441, Fax 920-459-1646 For the nearest sales and service outlet in the US and Canada, phone 1-800-544-2444 KOHLERPower.com

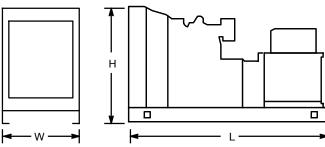
Standa	ard Features	
_	tor Protection	
,	Rack and Cables	
	ner Connection ard with Decision-Maker® 6000 controller only)	
`	Emergency Stop Switch	
	in Extension	
 Operat 	ion and Installation Literature	
Availa	ble Options	
Appr	ovals and Listings	
☐ CSA		
☐ IBC S	Seismic Certification	
UL 22	200 Listing	_
Encl	osed Unit	
☐ Soun	d Enclosure Level 1 and Subbase Fuel Tank Packages	
Soun	d Enclosure Level 2 and Subbase Fuel Tank Packages	
Weat	her Enclosure and Subbase Fuel Tank Packages	
Oper	n Unit	
☐ Exha	ust Silencer, Critical (kit: PA-354880)	
☐ Flexil	ble Exhaust Connector, Stainless Steel	
Fuel	System	
	ble Fuel Lines (Select rubber or stainless steel)	
Cont	roller	
	mon Failure Relay	ш
	sion-Maker® 550 and 6000 controllers only)	
☐ Com	munication Products and PC Software	
Custo	omer Connection (Decision-Maker® 550 controller only)	
	sion-Maker® Paralleling System (DPS) ision-Maker® 6000 controller only)	D
	Contact (isolated alarm) ision-Maker® 550 and 6000 controllers only)	0
🔲 Two I	Input/Five Output Module (APM402 controller only)	W
	ote Audiovisual Alarm Panel ision-Maker® 550 controller only)	Г
_	ote Emergency Stop	
	ote Serial Annunciator Panel	
Run I	•	
_	ual Speed Adjust ision-Maker® 550 and APM402 controllers only)	
,	•	
	ing System < Heater, 2500 W, 90-120 V, 1 Ph	t
_	(Heater, 2500 W, 190-208 V, 1 Ph	Ī-
_	(Heater, 2500 W, 210-240 V, 1 Ph	'
_ Block	Heater, 2500 W, 380-480 V, 1 Ph	NC ins
Requ	ired for ambient temperatures below 0°C (32°F)	
☐ Radia	ator Duct Flange	D
Elect	trical System	
Alterr	nator Strip Heater	
Batte		
Batte	ry Charger, Equalize/Float Type	

	Paralleling System
	Voltage Sensing
	Miscellaneous Air Cleaner, Heavy Duty Air Cleaner Restriction Indicator Crankcase Emissions Canister Engine Fluids Added
	Rated Power Factor Testing
	Literature General Maintenance NFPA 110 Overhaul Production
	Warranty
ō	2-Year Basic Limited Warranty 5-Year Basic Limited Warranty 5-Year Comprehensive Limited Warranty
	Other Options

Dimensions and Weights

Overall Size, L x W x H, max., mm (in.): 3630 x 1725 x 1993 (142.9 x 67.9 x 78.5)

Weight (radiator model), wet, max., kg (lb.): 3901 (8600)



NOTE: This drawing is provided for reference only and should not be used for planning installation. Contact your local distributor for more detailed information.

DISTRIBUTED BY: