INDUSTRIAL SPARK-IGNITED GENERATOR SET

DEMAND RESPONSE READY

Standby Power Rating

70 kW, 88 kVA, 60 Hz

Demand Response Rating 70 kW, 88 kVA, 60 Hz

Prime Power Rating*

63 kW, 79 kVA, 60 Hz









Image used for illustration purposes only

Codes and Standards

Generac products are designed to the following standards:





UL2200, UL508, UL489



CSA 22.2





BS5514 and DIN 6271



SAE J1349



NFPA 37, 70, 99, 110



NEC700, 701, 702, 708



ISO 3046, 7637, 8528, 9001



NEMA ICS10, MG1, 250, ICS6, AB1



ANSI C62.41



IBC 2009. CBC 2010. IBC 2012. ASCE 7-05, ASCE 7-10, ICC-ES AC-

Powering Ahead

Generac ensures superior quality by designing and manufacturing most of its generator components, such as alternators, enclosures, control systems and communications software. Generac also makes its own spark-ignited engines, and you'll find them on every Generac gaseous-fueled generator. We engineer and manufacture them from the block up — all at our facilities throughout Wisconsin. Applying natural gas and LP-fueled engines to generators requires advanced engineering expertise to ensure reliability, durability and necessary performance. By designing specifically for these dry, hotter-burning fuels, the engines last longer and require less maintenance. Building our own engines also means we control every step of the supply chain and delivery process, so you benefit from single-source responsibility.

Plus, Generac Industrial Power's distribution network provides all parts and service so you don't have to deal with third-party suppliers. It all leads to a positive owner experience and higher confidence level. Generac spark-ignited engines give you more options in commercial and industrial generator applications as well as extended run time from utility-supplied natural gas.

DEMAND RESPONSE READY

INDUSTRIAL

STANDARD FEATURES

ENGINE SYSTEM

- · Oil Drain Extension
- · Heavy Duty Air Cleaner
- Fan Guard
- Stainless Steel Flexible Exhaust Connection
- · Factory Filled Oil and Coolant
- Critical Exhaust Silencer (Enclosed Only)

Fuel System

- Fuel Line NPT Connection
- · Primary and Secondary Fuel Shutoff

Cooling System

- · Closed Coolant Recovery System
- UV/Ozone Resistant Hoses
- Factory-Installed Radiator
- · Radiator Drain Extension
- 50/50 Ethylene Glycol Antifreeze

Electrical System

- · Battery Charging Alternator
- Battery Cables
- Battery Tray
- Rubber-Booted Engine Electrical Connections
- · Solenoid Activated Starter Motor

ALTERNATOR SYSTEM

- GENprotect™
- · Class H Insulation Material
- 2/3 Pitch
- Skewed Stator
- Brushless Excitation
- Sealed Bearings
- · Amortisseur Winding
- Full Load Capacity Alternator

GENERATOR SET

GENERAC

- Internal Genset Vibration Isolation
- · Separation of Circuits High/Low Voltage
- . Separation of Circuits Multiple Breakers
- Wrapped Exhaust Piping (Enclosed Only)
- · Standard Factory Testing
- 2 Year Limited Warranty (Standby Rated Units)
- 1 Year Limited Warranty (Prime Rated Units)
- Silencer Mounted in the Discharge Hood (Enclosed Only)

ENCLOSURE (If Selected)

- Rust-Proof Fasteners with Nylon Washers to Protect Finish
- High Performance Sound-Absorbing Material (Sound Attenuation Enclosures)
- Gasketed Doors
- Stamped Air-Intake Louvers
- Upward Facing Discharge Hoods (Radiator and Exhaust)
- · Stainless Steel Lift Off Door Hinges
- Stainless Steel Lockable Handles
- RhinoCoat™ Textured Polyester Powder Coat Paint

CONTROL SYSTEM



Digital H Control Panel—Dual 4x20 Display

Program Functions

- Programmable Crank Limiter
- · 7-Day Programmable Exerciser
- Special Applications Programmable Logic Controller
- RS-232/485 Communications
- 3-Phase Sensing Digital Voltage Regulator
- 2-Wire Start Capability
- Date/Time Fault History (Event Log)
- Isochronous Governor Control
- Waterproof/Sealed Connectors
- Audible Alarms and Shutdowns
- Not in Auto (Flashing Light)

- Auto/Off/Manual Switch
- E-Stop (Red Mushroom-Type)
- NFPA110 Level I and II (Programmable)
- Customizable Alarms, Warnings, and Events
- Modbus[®] Protocol
- Predictive Maintenance Algorithm
- Sealed Boards
- Password Parameter Adjustment Protection
- Single Point Ground
- 16 Channel Remote Trending
- 0.2 msec High Speed Remote Trending
- Alarm Information Automatically Annunciated on the Display

Full System Status Display

- Power Output (kW)
- Power Factor
- kW Hours, Total, and Last Run
- Real/Reactive/Apparent Power
- All Phase AC Voltage
- All Phase Currents
- Oil Pressure
- Coolant Temperature
- Coolant Level

- Engine Speed
- Battery Voltage
- Frequency

Alarms and Warnings

- · Oil Pressure
- Coolant Temperature
- Coolant Level
- Low Fuel Pressure Alarm
- Engine Overspeed
- Battery Voltage
- · Alarms and Warnings Time and Date Stamped
- Snap Shots of Key Operation Parameters During Alarms and Warnings
- Alarms and Warnings Spelled Out (No Alarm Codes)

SG070 | 6.8L | 70 kW

INDUSTRIAL SPARK-IGNITED GENERATOR SET

EPA Certified Stationary Emergency

CONFIGURABLE OPTIONS

GENERAC INDUSTRIAL

DEMAND RESPONSE READY

ENGINE SYSTEM

- O Engine Coolant Heater
- Oil Heater
- O Air Filter Restriction Indicator
- O Stone Guard (Open Set Only)
- O Critical Exhaust Silencer (Open Set Only)

ELECTRICAL SYSTEM

- O 10A UL Battery Charger
- O 2.5A UL Battery Charger
- O Battery Warmer

ALTERNATOR SYSTEM

- Alternator Upsizing
- O Anti-Condensation Heater
- O Tropical Coating
- O Permanent Magnet Excitation

CIRCUIT BREAKER OPTIONS

- O Main Line Circuit Breaker
- O 2nd Main Line Circuit Breaker
- O Shunt Trip and Auxiliary Contact
- O Electronic Trip Breaker

GENERATOR SET

- O Demand Response Ready
- O GenLink® Communications Software (English Only)
- Extended Factory Testing (3-Phase Only)
- O 8 Position Load Center

ENCLOSURE

- O Weather Protected Enclosure
- O Level 1 Sound Attenuation
- O Level 2 Sound Attenuation
- O Level 2 with Motorized Dampers
- O Steel Enclosure
- O Aluminum Enclosure
- Up to 200 MPH Wind Kit (Contact Factory for Availability)
- O AC/DC Enclosure Lighting Kit
- O Door Open Alarm Switch

CONTROL SYSTEM

- O 21-Light Remote Annunciator
- O Remote Relay Assembly (8 or 16)
- Oil Temperature Indicator with Alarm
- O Remote E-Stop (Break Glass-Type, Surface Mount)
- Remote E-Stop (Red Mushroom-Type, Surface Mount)
- O Remote E-Stop (Red Mushroom-Type, Flush Mount)
- O Remote Communication Modem
- O 10A Run Relay
- O Ground Fault Indication and Protection Functions

WARRANTY (Standby Gensets Only)

- O 2 Year Extended Limited Warranty
- 5 Year Limited Warranty
- O 5 Year Extended Limited Warranty
- 7 Year Extended Limited Warranty
- O 10 Year Extended Limited Warranty

ENGINEERED OPTIONS

ENGINE SYSTEM

- O Coolant Heater Ball Valves
- O Fluid Containment Pan

ALTERNATOR SYSTEM

O 3rd Breaker System

CONTROL SYSTEM

- O Spare Inputs (x4) / Outputs (x4)
- O Battery Disconnect Switch

GENERATOR SET

- Special Testing
- O Battery Box

ENCLOSURE

Enclosure Ambient Heaters

SG070 | 6.8L | 70 kW

INDUSTRIAL SPARK-IGNITED GENERATOR SET

EPA Certified Stationary Emergency



APPLICATION AND ENGINEERING DATA

DEMAND RESPONSE READY

ENGINE SPECIFICATIONS

General	
Make	Generac
Cylinder #	10
Туре	V
Displacement - in ³ (L)	414.96 (6.8)
Bore - in (mm)	3.55 (90.17)
Stroke - in (mm)	4.17 (105.992)
Compression Ratio	9.0:1
Intake Air Method	Naturally Aspirated
Number of Main Bearings	7
Connecting Rods	Forged Steel
Cylinder Head	Aluminum
Cylinder Liners	No
Ignition	High Energy
Piston Type	Aluminum Alloy
Crankshaft Type	Steel
Lifter Type	Overhead Cam
Intake Valve Material	Steel Alloy
Exhaust Valve Material	Steel Alloy
Hardened Valve Seats	Yes

Engine Governing

Governor	Electronic
Frequency Regulation (Steady State)	±0.25%

Lubrication System

Oil Pump Type	Gear
Oil Filter Type	Full-Flow Spin-On Cartridge
Crankcase Capacity - qt (L)	6 (5.7)

Cooling System

Cooling System Type	Pressurized Closed Recovery
Fan Type	Pusher
Fan Speed - rpm	2,300
Fan Diameter - in (mm)	22 (558)

Fuel System

Fuel Type	Natural Gas, Propane Vapor, Propane Liquid
Carburetor	Down Draft
Secondary Fuel Regulator	Standard
Fuel Shut Off Solenoid	Standard
Operating Fuel Pressure - in H ₂ O (kPa)	11 - 14 (2.7 - 3.5)

Engine Electrical System

System Voltage	12 VDC
Battery Charger Alternator	Standard
Battery Size	See Battery Index 0161970SBY
Battery Voltage	12 VDC
Ground Polarity	Negative

ALTERNATOR SPECIFICATIONS

Standard Model	Generac 390 mm
Poles	4
Field Type	Revolving
Insulation Class - Rotor	Н
Insulation Class - Stator	Н
Total Harmonic Distortion	<5% (3-Phase)
Telephone Interference Factor (TIF)	<50

Standard Excitation	Synchronous Brushless
Bearings	Sealed Ball
Coupling	Direct via Flexible Disc
Prototype Short Circuit Test	Yes
Voltage Regulator Type	Full Digital
Number of Sensed Phases	All
Regulation Accuracy (Steady State)	±0.25%

SG070 | 6.8L | 70 kW

INDUSTRIAL SPARK-IGNITED GENERATOR SET

EPA Certified Stationary Emergency

GENERAC* INDUSTRIAL POWER

OPERATING DATA

DEMAND RESPONSE READY

POWER RATINGS - STANDBY/DEMAND RESPONSE

		Natural Gas	Propane	Vapor/Propane Liquid
Single-Phase 120/240 VAC @1.0pf	64 kW	Amps: 267	67 kW	Amps: 279
Three-Phase 120/208 VAC @0.8pf	67 kW	Amps: 233	70 kW	Amps: 243
Three-Phase 120/240 VAC @0.8pf	67 kW	Amps: 202	70 kW	Amps: 211
Three-Phase 277/480 VAC @0.8pf	67 kW	Amps: 101	70 kW	Amps: 105
Three-Phase 346/600 VAC @0.8pf	67 kW	Amps: 81	70 kW	Amps: 63

STARTING CAPABILITIES (sKVA)

sKVA vs. Voltage Dip

277/480 VAC							208	/240 VAC							
Alternator	kW	10%	15%	20%	25%	30%	35%	Alternator	kW	10%	15%	20%	25%	30%	35%
Standard	70	59	88	117	147	176	205	Standard	70	44	66	88	110	132	154
Upsize 1	100	79	118	157	197	236	275	Upsize 1	100	59	89	118	148	177	206
Upsize 2*	130	116	174	232	290	348	406	Upsize 2*	130	87	131	174	218	261	305

^{*} Brushless Excitation Only

FUEL CONSUMPTION RATES*

Natural Gas -	- ft³/hr (m³/hr)	Propane Vapor - ft ³ /hr (m ³ /hr)		Propane Liqu	id - gph (lph)
Percent Load	Standby	Percent Load	Standby	Percent Load	Standby
25%	353 (10.0)	25%	154 (4.4)	25%	4.3 (16.3)
50%	605 (17.1)	50%	264 (7.5)	50%	7.4 (28.0)
75%	817 (23.1)	75%	356 (10.1)	75%	9.9 (37.5)
100%	1,009 (28.6)	100%	440 (12.4)	100%	12.3 (46.6)

 $[\]ensuremath{^{\star}}$ Fuel supply installation must accommodate fuel consumption rates at 100% load.

COOLING

		Standby
Air Flow (Inlet Air Combustion and Radiator)	ft ³ /min (m ³ /min)	5,813 (164.6)
Coolant Flow	gpm (lpm)	38 (144)
Coolant System Capacity	gal (L)	6.3 (23.9)
Heat Rejection to Coolant	BTU/hr (kW)	275,800 (80.8)
Maximum Operating Ambient Temperature	°F (°C)	122 (50)
Maximum Operating Ambient Temperature (Before Derate)		See Bulletin No. 0199270SSD
Maximum Radiator Backpressure	in H ₂ O (kPa)	0.5 (0.12)

COMBUSTION AIR REQUIREMENTS

	Standby
Flow at Rated Power cfm (m ³ /min)	213 (6.0)

ENGINE			EXHAUST		
		Standby			Standby
Rated Engine Speed	rpm	1,800	Exhaust Flow (Rated Output)	cfm (m ³ /min)	680 (19.2)
Horsepower at Rated kW**	hp	107	Maximum Exhaust Backpressure	inHg (kPa)	1.5 (5.1)
Piston Speed	ft/min (m/min)	1,251 (381)	Exhaust Temp (Rated Output - Post Silencer)	°F (°C)	1,250 (676.7)
BMEP	psi (kPa)	119 (820)			

^{**} Refer to "Emissions Data Sheet" for maximum bHP for EPA and SCAQMD permitting purposes.

Deration – Operational characteristics consider maximum ambient conditions. Derate factors may apply under atypical site conditions.

Please contact a Generac Power Systems Industrial Dealer for additional details. All performance ratings in accordance with ISO3046, BS5514, ISO8528, and DIN6271 standards. Standby - See Bulletin 0187500SSB

Demand Response - See Bulletin 10000018250

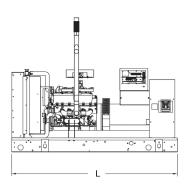
Prime - See Bulletin 0187510SSB

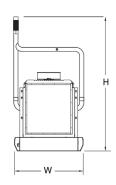


DIMENSIONS AND WEIGHTS*



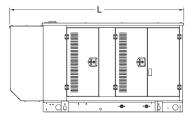
DEMAND RESPONSE READY






OPEN SET (Includes Exhaust Flex)

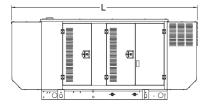
	•
L x W x H - in (mm)	92.9 (2,360) x 40.0 (1,016) x 75.4 (1,914)
Weight - lbs (kg)	1,929 (875)






STANDARD ENCLOSURE

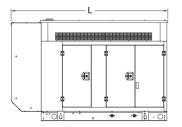
L x W x H - in (mm)	111.8 (2,840) x 40.5 (1,028) x 56.2 (1,427)
Weight - Ibs (kg)	Steel: 2,370 (1,075) Aluminum: 2,075 (941)






LEVEL 1 ACOUSTIC ENCLOSURE

L x W x H - in (mm)	129.4 (3,287) x 40.5 (1,028) x 56.2 (1,427)
Weight - lbs (kg)	Steel: 2,590 (1,175) Aluminum: 2,147 (974)






LEVEL 2 ACOUSTIC ENCLOSURE

Weight - lbs (kg) Steel: 2,811 (1,275) Aluminum: 2,220 (1,007)	LxWxH-in (mm)	111.8 (2,840) x 40.5 (1,028) x 68.6 (1,743)
	Weight - lbs (kg)	, , ,

* All measurements are approximate and for estimation purposes only.



Specification characteristics may change without notice. Please contact a Generac Power Systems Industrial Dealer for detailed installation drawings.