SD035 | 3.4L | 35 kW INDUSTRIAL DIESEL GENERATOR SET

EPA Certified Stationary Emergency



Standby Power Rating 35 kW, 44 kVA, 60 Hz

Prime Power Rating* 32 kW, 39 kVA, 60 Hz



*EPA Certified Prime ratings are not available in the US or its Territories



Codes and Standards

Generac products are designed to the following standards:



SAE J1349

NFPA 37, 70, 99, 110

NEC700, 701, 702, 708



Jpd

ISO 3046, 7637, 8528, 9001



NEMA ICS10, MG1, 250, ICS6, AB1



ANSI C62.41

IBC 2009, CBC 2010, IBC 2012, ASCE 7-05, ASCE 7-10, ICC-ES AC-156 (2012)

Powering Ahead

For over 50 years, Generac has provided innovative design and superior manufacturing.

Generac ensures superior quality by designing and manufacturing most of its generator components, including alternators, enclosures and base tanks, control systems and communications software.

Generac gensets utilize a wide variety of options, configurations and arrangements, allowing us to meet the standby power needs of practically every application.

Generac searched globally to ensure the most reliable engines power our generators. We choose only engines that have already been proven in heavy-duty industrial applications under adverse conditions.

Generac is committed to ensuring our customers' service support continues after their generator purchase.

1 of 6

INDUSTRIAL DIESEL GENERATOR SET

EPA Certified Stationary Emergency

STANDARD FEATURES

ENGINE SYSTEM

- Oil Drain Extension
- Air Cleaner
- Fan Guard
- Stainless Steel Flexible Exhaust Connection
- Factory Filled Oil and Coolant
- Radiator Duct Adapter (Open Set Only)
- Critical Exhaust Silencer (Enclosed Only)

Fuel System

- Fuel Lockoff Solenoid
- Primary Fuel Filter

Cooling System

- Closed Coolant Recovery System
- UV/Ozone Resistant Hoses
- Factory-Installed Radiator
- Radiator Drain Extension
- 50/50 Ethylene Glycol Antifreeze
- 120 VAC Coolant Heater

Electrical System

- Battery Charging Alternator
- Battery Cables
- Battery Tray
- Rubber-Booted Engine Electrical Connections
- Solenoid Activated Starter Motor

ALTERNATOR SYSTEM

- GENprotect[™]
- 12 Leads (3-Phase, Non 600V)
- Class H Insulation Material
- Vented Rotor
- 2/3 Pitch
- Skewed Stator
- Auxiliary Voltage Regulator Power Winding
- Brushless Excitation
- Sealed Bearing
- Automated Manufacturing (Winding, Insertion, Lacing, Varnishing)
- Rotor Dynamically Spin Balanced
- Amortisseur Winding
- Full Load Capacity Alternator
- Protective Thermal Switch

GENERATOR SET

- Internal Genset Vibration Isolation
- Separation of Circuits High/Low Voltage
- Separation of Circuits Multiple Breakers
- Wrapped Exhaust Piping
- Standard Factory Testing
- 2 Year Limited Warranty (Standby Rated Units)
- 1 Year Limited Warranty (Prime Rated Units)
- Silencer Mounted in the Discharge Hood (Enclosed Only)
- Silencer of Heat Shield

CONTROL SYSTEM



Digital H Control Panel- Dual 4x20 Display

Program Functions

- Programmable Crank Limiter
- 7-Day Programmable Exerciser
- Special Applications Programmable Logic Controller
- RS-232/485 Communications
- 3-Phase Sensing Digital Voltage Regulator
- 2-Wire Start Capability
- Date/Time Fault History (Event Log)
- Isochronous Governor Control
- Waterproof/Sealed Connectors

- Audible Alarms and Shutdowns
- Not in Auto (Flashing Light)
- Auto/Off/Manual Switch
- E-Stop (Red Mushroom-Type)
- NFPA110 Level I and II (Programmable)
- Customizable Alarms, Warnings, and Events
- Modbus[®] Protocol
- Predictive Maintenance Algorithm
- Sealed Boards
- · Password Parameter Adjustment Protection
- Single Point Ground
- 16 Channel Remote Trending
- 0.2 msec High Speed Remote Trending
- Alarm Information Automatically Annunciated on the Display

Full System Status Display

- Power Output (kW)
- Power Factor
- kW Hours, Total, and Last Run
- Real/Reactive/Apparent Power
- All Phase AC Voltage
- All Phase Currents

ENCLOSURE (If Selected)

 Rust-Proof Fasteners with Nylon Washers to Protect Finish

INDUSTRIAL

- High Performance Sound-Absorbing Material (Sound Attenuation Enclosures)
- Gasketed Doors

GENERAC

- Stamped Air-Intake Louvers
- Upward Facing Discharge Hoods (Radiator and Exhaust)
- Stainless Steel Lift Off Door Hinges
- Stainless Steel Lockable Handles

• Factory Pressure Tested (2 psi (14 kPa))

• Electronic and Visual Fuel Level Indication

Check Valve In Supply and Return Lines

RhinoCoat[™] - Textured Polyester Powder Coat Paint

• RhinoCoat[™] - Textured Polyester Powder Coat Paint

TANKS (If Selected)

- UL 142
- Double Wall Construction
- Vents

Sloped Top

Oil Pressure

Coolant Level

Engine Speed

Battery Voltage

Frequency

Oil PressureCoolant Temperature

Coolant Level

Battery Voltage

Engine Overspeed

Alarms and Warnings

· Alarms and Warnings Time and Date Stamped

Snap Shots of Key Operation Parameters During

· Alarms and Warnings Spelled Out (No Alarm Codes)

SPEC SHEET

2 of 6

Coolant Temperature

Alarms and Warnings

Sloped Bottom

Rupture Basin Alarm

Stainless Steel Hardware

INDUSTRIAL DIESEL GENERATOR SET

EPA Certified Stationary Emergency

CONFIGURABLE OPTIONS

ENGINE SYSTEM

- Oil Make-Up System
- Oil Heater
- Industrial Exhaust Silencer (Open Set)
- Two-Stage Air Cleaner

FUEL SYSTEM

- Flexible Fuel Lines
- Primary Fuel Filter

ELECTRICAL SYSTEM

- 10A UL Battery Charger
- 2.5A UL Battery Charger
- Battery Warmer

ALTERNATOR SYSTEM

- Alternator Upsizing
- Anti-Condensation Heater
- Tropical Coating
- Permanent Magnet Excitation

GENERATOR SET

- GenLink[®] Communications Software (English Only)
- 8 Position Load Center

ENGINEERED OPTIONS

ENGINE SYSTEM

- Coolant Heater Ball Valves
- Fluid Containment Pan
- Block Heaters

CONTROL SYSTEM

- Spare Inputs (x4) / Outputs (x4)
- Battery Disconnect Switch

CIRCUIT BREAKER OPTIONS

- Main Line Circuit Breaker
- 2nd Main Line Circuit Breaker
- $\,\circ\,\,$ Shunt Trip and Auxiliary Contact
- $\,\circ\,$ Electronic Trip Breakers

ENCLOSURE

- Weather Protected Enclosure
- Level 1 Sound Attenuation
- Level 2 Sound Attenuation
- Level 2 Sound Attenuation with Motorized Dampers
- Steel Enclosure
- Aluminum Enclosure
- Up to 200 MPH Wind Load Rating (Contact Factory for Availability)
- $\, \odot \,$ AC/DC Enclosure Lighting Kit
- $\,\circ\,$ Door Alarm Switch

WARRANTY (Standby Gensets Only)

- O 2 Year Extended Limited Warranty
- 5 Year Limited Warranty
- $\odot~5$ Year Extended Limited Warranty
- 7 Year Extended Limited Warranty
- 10 Year Extended Limited Warranty

CONTROL SYSTEM

- NFPA 110 Compliant 21-Light Remote Annunciator
- Remote Relay Assembly (8 or 16)
- O Oil Temperature Sender with Alarm
- Remote E-Stop (Break Glass-Type, Surface Mount)
- Remote E-Stop (Red Mushroom-Type, Surface Mount)
- Remote E-Stop (Red Mushroom-Type, Flush Mount)
- Remote Communication Modem
- 10A Run Relay
- Ground Fault Indication and Protection Functions

TANKS (Size On Last Page)

- Electric Fuel Level
- Mechanical Fuel Level
- 8 in (203.2 mm) Fill Extension
- 13 in (330.2 mm) Fill Extension
- 19 in (482.6 mm) Fill Extension

ALTERNATOR SYSTEM

○ 3rd Breaker System

GENERATOR SET

- Special Testing
- IBC Seismic Certification

ENCLOSURE

- Door Switch for Intrusion Alarm
- Enclosure Ambient Heaters

TANKS

- Overfill Protection Valve
- UL2085 Tank
- ULC S-601 Tank
- Stainless Steel Tanks
- Special Fuel Tanks (MIDEQ and FL DEP/DERM, etc.)
- Vent Extensions

EPA Certified Stationary Emergency

APPLICATION AND ENGINEERING DATA

ENGINE SPECIFICATIONS

General

Make	Generac
EPA Emissions Compliance	Stationary Emergency
EPA Emissions Reference	See Emission Data Sheet
Cylinder #	4
Туре	In-Line
Displacement - in ³ (L)	207.48 (3.4)
Bore - in (mm)	3.86 (98)
Stroke - in (mm)	4.45 (113)
Compression Ratio	18.5:1
Intake Air Method	Turbocharged/Aftercooled
Cylinder Head	Cast Iron OHV
Piston Type	Aluminum
Crankshaft Type	Forged Steel
Engine Governing	
Governor	Electronic Isochronous
Frequency Regulation (Steady State)	±0.25%
Lubrication System	
Oil Pump Type	Gear
Oil Filter Type	Full Flow Cartridge
Crankcase Capacity - qt (L)	7.4 (7)

Cooling System

Cooling System Type	Closed Recovery
Water Pump Type	Pre-Lubed, Self Sealing
Fan Type	Pusher
Fan Speed - rpm	2,250
Fan Diameter - in (mm)	22 (560)
Fuel System	

GENERAC INDUSTRIAL

Fuel System

Fuel Type	Ultra Low Sulfur Diesel Fuel #2				
Fuel Specifications	ASTM				
Fuel Filtering (microns)	10				
Fuel Inject Pump	Bosch (VE)				
Fuel Pump Type	Engine Driven Gear				
Injector Type	Pintel - 2,100 psi (14,479 kPa)				
Fuel Supply Line - in (mm)	0.312 (7.92) NPT				
Fuel Return Line - in (mm)	0.312 (7.92) NPT				

Engine Electrical System

System Voltage	12 VDC
Battery Charger Alternator	Standard
Battery Size	See Battery Index 0161970SBY
Battery Voltage	12 VDC
Ground Polarity	Negative

ALTERNATOR SPECIFICATIONS

Standard Model	Generac 390 mm	Standard Excitation	Synchronous Brushless
Poles	4	Bearings	Single Sealed Cartridge
Field Type	Revolving	Coupling	Direct via Flexible Disc
Insulation Class - Rotor	Н	Load Capacity - Standby	100%
Insulation Class - Stator	Н	Prototype Short Circuit Test	Yes
Total Harmonic Distortion	<5% (3-Phase)	Voltage Regulator Type	Digital
Telephone Interference Factor (TIF) <50		Number of Sensed Phases	All
		Pegulation Accuracy (Steady State)	+0.25%

Regulation Accuracy (Steady State) $\pm 0.25\%$

SPEC SHEET

GENERAC

INDUSTRIAL POWER

OPERATING DATA

EPA Certified Stationary Emergency

POWER RATINGS

		Standby
Single-Phase 120/240 VAC @1.0pf	35 kW	Amps: 146
Three-Phase 120/208 VAC @0.8pf	35 kW	Amps: 121
Three-Phase 120/240 VAC @0.8pf	35 kW	Amps: 105
Three-Phase 277/480 VAC @0.8pf	35 kW	Amps: 53
Three-Phase 346/600 VAC @0.8pf	35 kW	Amps: 42

STARTING CAPABILITIES (sKVA)

sKVA vs. Voltage Dip

277/480 VAC								208,	/240 VAC						
Alternator	kW	10%	15%	20%	25%	30%	35%	Alternator	kW	10%	15%	20%	25%	30%	35%
Standard	35	24	36	48	60	72	84	Standard	35	18	27	36	45	54	63
Upsize 1	40	27	41	54	68	81	95	Upsize 1	40	20	31	41	51	61	71
Upsize 2	50	34	52	69	86	103	120	Upsize 2	50	26	39	52	65	77	90
Upsize 3	60	42	63	83	104	125	146	Upsize 3	60	32	47	62	78	94	110

FUEL CONSUMPTION RATES*

Fuel	Pump	Lift	-	ft	(m)	
						i

3 (1)

Total Fuel Pump Flow	(Combustion +	Return) - gph (lph)
	3.57 (13.51)	

Diesel - gph (lph)						
Percent Load Standby						
25%	1.0 (3.9)					
50%	1.7 (6.5)					
75%	2.4 (9.1)					
100%	3.1 (11.7)					

* Fuel supply installation must accommodate fuel consumption rates at 100% load.

COOLING

	Standby
gpm (lpm)	12.2 (46)
gal (L)	2.5 (9.5)
BTU/hr (kW)	96,000 (28.1)
cfm (m ³ /hr)	7,500 (212)
°F (°C)	122 (50)
See Bulletin	No. 0199280SSD
in H ₂ O (kPa)	0.5 (0.12)
	gal (L) BTU/hr (kW) cfm (m ³ /hr) °F (°C) See Bulletin

Standby

COMBUSTION AIR REQUIREMENTS

		Flow at Rated Por	wer cfm (m ³ /min)	150 (4.2)		
ENGINE			EXHAUST			
		Standby				Standby
Rated Engine Speed	rpm	1,800	Exhaust Flow	(Rated Output)	cfm (m ³ /min)	342 (9.7)
Horsepower at Rated kW**	hp	56	Max. Allowab	ole Backpressure	inHg (kPa)	1.5 (5.1)
Piston Speed	ft/min (m/min)	1,335 (406.9)	Exhaust Tem	p (Rated Output)	°F (°C)	900 (482)
BMEP	psi (kPa)	118 (814)				

** Refer to "Emissions Data Sheet" for maximum bHP for EPA and SCAQMD permitting purposes.

Deration – Operational characteristics consider maximum ambient conditions. Derate factors may apply under atypical site conditions.

Please contact a Generac Power Systems Industrial Dealer for additional details. All performance ratings in accordance with ISO3046, BS5514, ISO8528, and DIN6271 standards. Standby - See Bulletin 0187500SSB


SD035 | 3.4L | 35 kW

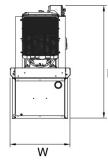
INDUSTRIAL DIESEL GENERATOR SET

GENERAC^{*} | INDUSTRIAL

EPA Certified Stationary Emergency

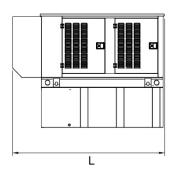
DIMENSIONS AND WEIGHTS*

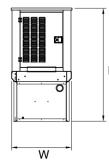




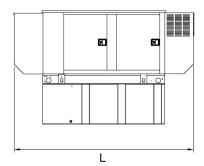
OPEN SET (Includes Exhaust Flex)

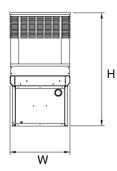
	Run Time - Hours	Usable Capacity - Gal (L)	L x W x H - in (mm)	Weight - Ibs (kg)
н	No Tank	-	76.7 (1,948) x 37.4 (950) x 45.2 (1,147)	1,719 (780)
	17	54 (204.4)	76.7 (1,948) x 37.4 (950) x 58.2 (1,477)	2,199 (998)
	42	132 (499.7)	76.7 (1,948) x 37.4 (950) x 70.2 (1,782)	2,429 (1,102)
-	68	211 (798.7)	76.7 (1,948) x 37.4 (950) x 82.2 (2,087)	2,638 (1,197)
	96	300 (1,135.6)	92.9 (2,360) x 37.4 (950) x 85.7 (2,176)	2,701 (1,225)





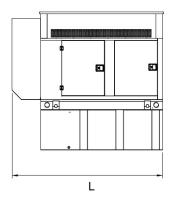
	STANDARD ENCLOSURE					
	Run Time -	Usable Capacity -	L x W x H - in (mm)	Weight - Ibs (kg) Enclosure Only		
	Hours	Gal (L)		Steel	Aluminum	
н	No Tank	-	94.8 (2,409) x 38.0 (965) x 49.5 (1,258)		115 (52)	
	17	54 (204.4)	94.8 (2,409) x 38.0 (965) x 62.5 (1,588)	- 334 - (152)		
	42	132 (499.7)	94.8 (2,409) x 38.0 (965) x 74.5 (1,893)			
	68	211 (798.7)	94.8 (2,409) x 38.0 (965) x 86.5 (2,198)			
	96	300 (1,135.6)	94.8 (2,409) x 38.0 (965) x 90.0 (2,287)			

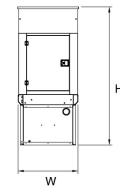




LEVEL 1 ACOUSTIC ENCLOSURE

	Run Time - Hours	Usable Capacity - Gal (L)	L x W x H - in (mm)	Weight - Ibs (kg) Enclosure Only	
	FIUUI 5			Steel	Aluminum
1	No Tank	-	112.5 (2,857) x 38.0 (965) x 49.5 (1,258)		
	17	54 (204.4)	112.5 (2,857) x 38.0 (965) x 62.5 (1,588)	435 (198)	150 (68)
	42	132 (499.7)	112.5 (2,857) x 38.0 (965) x 74.5 (1,893)		
	68	211 (798.7)	112.5 (2,857) x 38.0 (965) x 86.5 (2,198)		
	96	300 (1,135.6)	112.5 (2,857) x 38.0 (965) x 90.0 (2,287)		





LEVEL 2 ACOUSTIC ENCLOSURE

н	Run Time - Hours	Usable Capacity - Gal (L)	L x W x H - in (mm)	Weight - Ibs (kg) Enclosure Only	
	HOUI 5			Steel	Aluminum
	No Tank	-	94.8 (2,409) x 38.0 (965) x 61.9 (1,572)	500	179 (81)
	17	54 (204.4)	94.8 (2,409) x 38.0 (965) x 74.9 (1,902)		
	42	132 (499.7)	94.8 (2,409) x 38.0 (965) x 86.9 (2,207)	520 (236)	
	68	211 (798.7)	94.8 (2,409) x 38.0 (965) x 98.9 (2,512)	(200)	
	96	300 (1,135.6)	94.8 (2,409) x 38.0 (965) x 102.4 (2,601)		

SPEC SHEET

6 of 6

* All measurements are approximate and for estimation purposes only. Specification characteristics may change without notice. Please contact a Generac Power Systems Industrial Dealer for detailed installation drawings.