INDUSTRIAL SPARK-IGNITED GENERATOR SET

EPA Certified Stationary Emergency

STANDBY POWER RATING

350 kW, 438 kVA, 60 Hz

PRIME POWER RATING*

315 kW, 394 kVA, 60 Hz





*Built in the USA using domestic and foreign parts

^{*}EPA Certified Prime ratings are not available in the U.S. or its Territories.



Image used for illustration purposes only

CODES AND STANDARDS

Generac products are designed to the following standards:



UL2200, UL508, UL142, UL498



NFPA70, 99, 110, 37



NEC700, 701, 702, 708



ISO9001, 8528, 3046, 7637, Pluses #2b, 4



NEMA ICS10, MG1, 250, ICS6, AB1



ANSI C62.41





os pd IBC 2009, CBC 2010, IBC 2012, ASCE 7-05, ASCE 7-10, ICC-ES AC-156 (2012)

POWERING AHEAD

For over 50 years, Generac has led the industry with innovative design and superior manufacturing.

Generac ensures superior quality by designing and manufacturing most of its generator components, including alternators, enclosures and base tanks, control systems and communications software.

Generac's gensets utilize a wide variety of options, configurations and arrangements, allowing us to meet the standby power needs of practically every application.

Generac searched globally to ensure the most reliable engines power our generators. We choose only engines that have already been proven in heavy-duty industrial application under adverse conditions.

Generac is committed to ensuring our customers' service support continues after their generator purchase.

EPA Certified Stationary Emergency

GENERAC INDUSTRIAL

STANDARD FEATURES

ENGINE SYSTEM

General

- · Oil Drain Extension
- · Air Cleaner
- · Fan Guard
- · Stainless Steel flexible exhaust connection
- · Critical Exhaust Silencer
- · Factory Filled Oil & Coolant
- · Radiator Duct Adapter (open set only)

Fuel System

· Primary and secondary fuel Shutoff

Cooling System

- · Closed Coolant Recovery System
- · UV/Ozone resistant hoses
- · Factory-Installed Radiator
- 50/50 Ethylene glycol antifreeze
- · Radiator drain extension

Engine Electrical System

- · Battery charging alternator
- · Battery cables
- · Battery tray
- · Solenoid activated starter motor
- Rubber-booted engine electrical connections

ALTERNATOR SYSTEM

- UL2200 GENprotect[™]
- · Class H insulation material
- 2/3 Pitch
- · Skewed Stator
- · Permanent Magnet Excitation
- · Sealed Bearings
- · Amortisseur winding
- · Full load capacity alternator

GENERATOR SET

- · Internal Genset Vibration Isolation
- Separation of circuits—high/low voltage
- · Separation of circuits—multiple breakers
- · Wrapped Exhaust Piping (enclosed Units only)
- Standard Factory Testing
- 2 Year Limited Warranty (Standby rated Units)
- 1 Year Limited Warranty (Prime rated units)
- Silencer mounted in the discharge hood (enclosed only)

ENCLOSURE (IF SELECTED)

- · Rust-proof fasteners with nylon washers to protect finish
- · High performance sound-absorbing material
- · Gasketed doors
- · Stamped air-intake louvers
- · Air discharge hoods for radiator-upward pointing
- · Stainless steel lift on door hinges
- Stainless steel lockable handles
- . Rhino Coat ™ Textured polyester powder coat

CONTROL SYSTEM

Control Panel

- · Digital G-200 Paralleling Control Panel -Touch-Screen
- · Programmable Crank Limiter
- 7-Day Programmable Exerciser
- Special Applications Programmable PLC
- RS-232/485
- · All-Phase Sensing DVR
- · Full System Status
- · Low Fuel Pressure Indication
- · 2-Wire Start Compatible
- Power Output (kW)
- · kW Hours, Total
- · Real/Reactive/Apparent Power
- All Phase AC Voltage
- · All Phase Currents
- Oil Pressure
- · Coolant Temperature
- · Coolant Level
- · Engine Speed
- Battery Voltage

- Frequency
- · Date/Time Fault History (Event Log)
- · Isochronous Governor Control
- · Waterproof/sealed Connectors
- · Audible Alarms and Shutdowns
- Not in Auto (Flashing Light)
- Auto/O/Manual Switch
- E-Stop (Red Mushroom-Type)
- · Customizable Alarms, Warnings, and **Events**
- Modbus protocol
- · Predictive Maintenance algorithm
- · Sealed Boards
- · Password parameter adjustment protection
- · Single point ground
- · 15 channel data logging
- · 0.2 msec high speed data logging
- · Alarm information automatically comes up on the display

Alarms

- Oil Pressure (Pre-programmable Low Pressure Shutdown)
- · Coolant Temperature (Pre-programmed High Temp Shutdown)
- Coolant Level (Pre-programmed Low Level Shutdown)
- · Low Fuel Pressure Alarm
- · Engine Speed (Pre-programmed Over speed Shutdown)
- · Battery Voltage Warning
- · Alarms & warnings time and date stamped
- · Alarms & warnings for transient and steady state conditions
- Snap shots of key operation parameters during alarms & warnings
- · Alarms and warnings spelled out (no alarm

PARALLELING CONTROLS

- Auto-synchronization process
- Isochronous load sharing
- Reverse power protection
- · Maximum power protection
- · Electrically operated, mechanically held paralleling switch
- · Sync check system
 - · Independent on-board paralleling
- Optional programmable logic full auto back-up control (pls)
- · Shunt Trip and Auxiliary contact

MG350

| **21.9L** | 350 kW

INDUSTRIAL SPARK-IGNITED GENERATOR SET

EPA Certified Stationary Emergency

GENERAC INDUSTRIAL

CONFIGURABLE OPTIONS

ENGINE SYSTEM

General

- O Engine Block Heater with ball valves
- O Flexible Fuel Line NPT connection
- O Oil Heater
- O Air Filter Restriction Indicator
- O Stone Guard (Open Set Only)

Electrical System

- O 10A UL battery charger
- O Battery Warmer

ALTERNATOR SYSTEM

- O Alternator Upsizing
- O Anti-Condensation Heater
- O Tropical Coating (480/600 V non-upsized only)

CIRCUIT BREAKER OPTIONS

- O Main Line Circuit Breaker
- O Electronic Trip Breaker

GENERATOR SET

- O Gen-Link Communications Software (English Only)
- O Extended Factory Testing (3 Phase Only)
- O 8 Position Load Center
- O 2 Year Extended Warranty
- O 5 Year Warranty
- O 5 Year Extended Warranty

ENCLOSURE

- O Standard Enclosure
- O Level 1 Sound Attenuation
- O Level 2 Sound Attenuation
- O Steel Enclosure
- O Aluminum Enclosure
- O 180 MPH Wind Kit
- O 12 VDC Enclosure Lighting Kit
- O 120 VAC Enclosure Lighting Kit
- O AC/DC Enclosure Lighting Kit

CONTROL SYSTEM

- O 21-Light Remote Annunciator
- O Remote Relay Board (8 or 16)
- O Oil Temperature Sender with Indication Alarm
- O Remote E-Stop (Break Glass-Type, Surface Mount)
- O Remote E-Stop (Red Mushroom-Type, Surface Mount)
- O Remote E-Stop (Red Mushroom-Type, Flush Mount)
- O Remote Communication Ethernet
- O 10A Run Relay
- O Ground Fault Indication and Protection Functions

ENGINEERED OPTIONS

ENGINE SYSTEM

O Fluid containment Pans

CONTROL SYSTEM

O Battery Disconnect Switch

GENERATOR SET

- O Special Testing
- O Battery Box

ENCLOSURE

- O Motorized Dampers
- O Enclosure Ambient Heaters
- O Door Alarm Switch

RATING DEFINITIONS

Standby - Applicable for a varying emergency load for the duration of a utility power outage with no overload capability.

Prime - Applicable for supplying power to a varying load in lieu of utility for an unlimited amount of running time. A 10% overload capacity is available for 1 out of every 12 hours. The Prime Power option is only available on International applications. Power ratings in accordance with ISO 8528-1, Second Edition

MG350 | 21.9L | 350 kW

INDUSTRIAL SPARK-IGNITED GENERATOR SET

EPA Certified Stationary Emergency



APPLICATION AND ENGINEERING DATA

ENGINE SPECIFICATIONS General		Cooling System	
Make	Generac	Cooling System Type	Pressurized Closed Recovery
Cylinder #	12	Water Pump Flow -gpm (lpm)	211 (800)
Туре	V12	Fan Type	Pusher
Displacement - L (cu In)	21.9L (1336.42)	Fan Speed (rpm)	1404
Bore - mm (in)	128 (5.03)	Fan Diameter mm (in)	44
Stroke - mm (in)	142 (5.6)	Coolant Heater Wattage	2500
Compression Ratio	10:1	Coolant Heater Standard Voltage	240 V
Intake Air Method	Tubocharged/Aftercooled		
Number of Main Bearings	7		
Connecting Rods	Alloy Steel	Fuel System	
Cylinder Head	Cast Iron - OHV	Fuel Type	Natural Gas
Cylinder Liners	Cast Alloy Steel	Carburetor	Down Draft
Ignition	Altronic CD200D	Secondary Fuel Regulator	Standard
Piston Type	Aluminum Alloy	Fuel Shut Off Solenoid	Standard (Dual)
Crankshaft Type	Forged Alloy Steel	Operating Fuel Pressure	11" - 15" H ₂ 0
L'Os Torres	0 - 1' -1	3	

Engine Governing

Governor	Electronic
Frequency Regulation (Steady State)	±0.25%

Lubrication System

Lifter Type

Intake Valve Material

Exhaust Valve Material

Hardened Valve Seats

Oil Pump Type	Gear		
Oil Filter Type	Twin Full flow with intercooler		
Crankcase Canacity - L (gts)	30 (31.7)		

Solid

High Temp Alloy Steel

High Temp Alloy Steel

High Temp Alloy Steel

Engine Electrical System

System Voltage	24 VDC
Battery Charging Alternator	Standard
Battery Size	See Battery Index 0161970SBY
Battery Voltage	(2)12 VDC
Ground Polarity	Negative

ALTERNATOR SPECIFICATIONS

Standard Model	520mm
Poles	4
Field Type	Revolving
Insulation Class - Rotor	Н
Insulation Class - Stator	Н
Total Harmonic Distortion	<5%
Telephone Interference Factor (TIF)	< 50

Standard Excitation	Permanent Magnet
Bearings	Sealed Ball
Coupling	Direct, Flexible Disc
Prototype Short Circuit Test	Yes
Voltage Regulator Type	Full Digital
Number of Sensed Phases	3
Regulation Accuracy (Steady State)	+0.25%

EPA Certified Stationary Emergency

OPERATING DATA

POWER RATINGS

Natural Gas Amps: 527 Three-Phase 277/480 VAC @0.8pf 350 kW Amps: 421 Three-Phase 347/600 VAC @0.8pf 350 kW

STARTING CAPABILITIES (sKVA)

sKVA vs. Voltage Dip

			4	HOU VAU			
Alternator	kW	10%	15%	20%	25%	30%	35%
Standard	350	387	581	775	968	1162	1356
Upsize 1	555	457	686	914	1143	1371	1600
Upsize 2	642	471	707	943	1179	1414	1650

FUEL CONSUMPTION RATES*

Natural Gas - ft 3/hr (m 3/hr)

Percent Load	Standby
25%	1732 (49)
50%	2598 (73.6)
75%	3463 (98.1)
100%	4328 (122.6)

^{*} Fuel supply installation must accommodate fuel consumption rates at 100% load.

COOLING

		Standby
Air Flow (inlet air combustion and radiator)	ft ³ /min(m ³ /min)	25,100 (711)
Coolant Flow per Minute	g/min (l/min)	211 (800)
Coolant System Capacity	gal (I)	23 (87)
Heat Rejection to Coolant	BTU/hr	1,102,122
Max. Operating Ambient Temperature (before derate)	°F (°C)	104 (40)
Maximum Radiator Backpressure	in H ₂ O	0.5

COMBUSTION AIR REQUIREMENT

Standb	y
--------	---

Flow at Rated Power cfm (m³/min)

750 (21)

ENGINE

		Standby
Rated Engine Speed	rpm	1800
Horsepower at Rated kW**	hp	620
Piston Speed	ft/min	1680
BMEP	psi	184

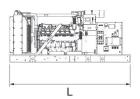
EXHAUST

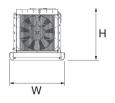
		Standby
Exhaust Flow (Rated Output)	cfm (m³/min)	2720 (77)
Max. Addotional Backpressure (Post Silencer)	inHg (Kpa)	0.75
Exhaust Temp (Rated Output - post silencer)	°F (°C)	1350 (732)
Exhaust Outlet Size (Open Set)	(in)	3.5" O.D .Flex

^{**} Refer to "Emissions Data Sheet" for maximum bHP for EPA and SCAQMD permitting purposes.

INDUSTRIAL SPARK-IGNITED GENERATOR SET **EPA Certified Stationary Emergency**

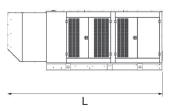
DIMENSIONS AND WEIGHTS*

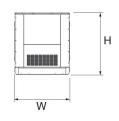




OPEN SET (Includes Exhaust Flex)


L x W x H in (mm)	154.4 (3923) x 71 (1803) x 67 (1702)	
Weight lbs (kg)	8429 (3823)	

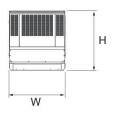




STANDARD ENCLOSURE

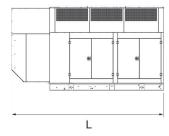
L x W x H in (mm)	207.4 (5268) x 71 (1803) x 80 (2032)
Weight lbs (kg)	Steel: 10428 (4730) Aluminum: 9298 (4217)

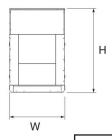




LEVEL 1 ACOUSTIC ENCLOSURE

L x W x H in (mm)	247.5 (6285) x 71 (1803) x 80 (2032)
Weight lbs (kg)	Steel: 11211 (5085) Aluminum: 9720 (4409)





LEVEL 2 ACOUSTIC ENCLOSURE

L x W x H in (mm)	207.4 (5268) x 71 (1803) x 114 (2899)
Weight lbs (kg)	Steel: 11759 (5333) Aluminum: 9951 (4513)

^{*}All measurements are approximate and for estimation purposes only.

YOUR FACTORY RECOGNIZED GENERAC INDUSTRIAL DEALER

Specification characteristics may change without notice. Please consult a Generac Power Systems Industrial Dealer for detailed installation drawings.