# SG200 | 14.2L | 200 kW INDUSTRIAL SPARK-IGNITED GENERATOR SET

EPA Certified Stationary Emergency



# **DEMAND RESPONSE READY**

Standby Power Rating 200 kW, 250 kVA, 60 Hz

Demand Response Power Rating 200 kW, 250 kVA, 60 Hz

Prime Power Rating\* 180 kW, 225 kVA, 60 Hz



\*EPA Certified Prime ratings are not available in the US or its Territories



Image used for illustration purposes only

# **Codes and Standards**

Generac products are designed to the following standards:



# **Powering Ahead**

Generac ensures superior guality by designing and manufacturing most of its generator components, such as alternators, enclosures, control systems and communications software. Generac also makes its own spark-ignited engines, and you'll find them on every Generac gaseous-fueled generator. We engineer and manufacture them from the block up - all at our facilities throughout Wisconsin. Applying natural gas and LP-fueled engines to generators requires advanced engineering expertise to ensure reliability, durability and necessary performance. By designing specifically for these dry, hotter-burning fuels, the engines last longer and require less maintenance. Building our own engines also means we control every step of the supply chain and delivery process, so you benefit from singlesource responsibility.

Plus, Generac Industrial Power's distribution network provides all parts and service so you don't have to deal with third-party suppliers. It all leads to a positive owner experience and higher confidence level. Generac spark-ignited engines give you more options in commercial and industrial generator applications as well as extended run time from utility-supplied natural gas.

# **STANDARD FEATURES**

#### **ENGINE SYSTEM**

- Oil Drain Extension
- Air Cleaner
- · Fan Guard
- Stainless Steel Flexible Exhaust Connection
- Factory Filled Oil and Coolant •
- Radiator Duct Adapter (Open Set Only)
- Critical Exhaust Silencer ٠

#### Fuel System

- Fuel Line NPT Connection
- Primary and Secondary Fuel Shutoff

#### **Cooling System**

- Closed Coolant Recovery System
- UV/Ozone Resistant Hoses
- Factory-Installed Radiator
- 50/50 Ethylene Glycol Antifreeze •
- Radiator Drain Extension

#### **Electrical System**

- Battery Charging Alternator
- Battery Cables
- Battery Trav
- **Rubber-Booted Engine Electrical Connections**
- Solenoid Activated Starter Motor

#### ALTERNATOR SYSTEM

- GENprotect<sup>™</sup>
- **Class H Insulation Material**
- 2/3 Pitch ٠
- Skewed Stator
- Permanent Magnet Excitation •
- Sealed Bearing ٠
- Amortisseur Winding •
- Full Load Capacity Alternator •

# DEMAND RESPONSE READY

INDUSTRIAL

#### **GENERATOR SET**

GENERAC

- Internal Genset Vibration Isolation
- · Separation of Circuits High/Low Voltage
- Separation of Circuits Multiple Breakers
- Wrapped Exhaust Piping
- Standard Factory Testing
- 2 Year Limited Warranty (Standby Rated Units)
- 1 Year Limited Warranty (Prime Rated Units)
- · Silencer Mounted in the Discharge Hood (Enclosed Only)

#### ENCLOSURE (If Selected)

- · Rust-Proof Fasteners with Nylon Washers to **Protect Finish**
- · High Performance Sound-Absorbing Material (Sound Attenuation Enclosures)
- · Gasketed Doors
- Stamped Air-Intake Louvers
- Upward Facing Discharge Hoods (Radiator and Exhaust)
- Stainless Steel Lift Off Door Hinges
- Stainless Steel Lockable Handles
- RhinoCoat<sup>™</sup> Textured Polyester Powder Coat Paint

#### CONTROL SYSTEM



#### Digital H Control Panel- Dual 4x20 Display

#### **Program Functions**

- Programmable Crank Limiter
- 7-Day Programmable Exerciser
- Special Applications Programmable Logic Controller
- RS-232/485 Communications
- 3-Phase Sensing Digital Voltage Regulator ٠
- 2-Wire Start Capability
- Date/Time Fault History (Event Log)
- ٠ Isochronous Governor Control
- Waterproof/Sealed Connectors
- Audible Alarms and Shutdowns •
- Not in Auto (Flashing Light)

- Auto/Off/Manual Switch
- E-Stop (Red Mushroom-Type)
- NFPA110 Level I and II (Programmable)
- Customizable Alarms, Warnings, and Events ٠
- Modbus<sup>®</sup> Protocol .
- Predictive Maintenance Algorithm
- Sealed Boards ٠
- Password Parameter Adjustment Protection ٠
- Single Point Ground •
- 16 Channel Remote Trending
- 0.2 msec High Speed Remote Trending ٠
- Alarm Information Automatically Annunciated on the Display

#### Full System Status Display

- Power Output (kW)
- Power Factor
- kW Hours, Total and Last Run •
- Real/Reactive/Apparent Power ٠
- All Phase AC Voltage
- All Phase Currents
- **Oil Pressure**
- **Coolant Temperature** •
- Coolant Level •

- Engine Speed
- Battery Voltage
- Frequency

#### Alarms and Warnings

- Oil Pressure
- Coolant Temperature
- Coolant Level

•

•

Low Fuel Pressure Alarm

Alarms and Warnings

· Alarms and Warnings Time and Date Stamped

Snap Shots of Key Operation Parameters During

Alarms and Warnings Spelled Out (No Alarm Codes)

SPEC SHEET

2 of 6

 Engine Overspeed Battery Voltage

# **CONFIGURABLE OPTIONS**

#### **ENGINE SYSTEM**

- Engine Coolant Heater
- O Oil Heater
- Air Filter Restriction Indicator
- Stone Guard (Open Set Only)
- Fan and Belt Guards

#### **ELECTRICAL SYSTEM**

- 10A UL Battery Charger
- Battery Warmer

#### **ALTERNATOR SYSTEM**

- Alternator Upsizing
- Anti-Condensation Heater
- Tropical Coating

#### **CIRCUIT BREAKER OPTIONS**

- Main Line Circuit Breaker
- O 2nd Main Line Circuit Breaker
- Shunt Trip and Auxiliary Contact
- Electronic Trip Breakers

# **ENGINEERED OPTIONS**

#### **ENGINE SYSTEM**

- Coolant Heater Ball Valves
- $\,\circ\,$  Fluid Containment Pan

#### **ALTERNATOR SYSTEM**

○ 3rd Breaker System

#### **CONTROL SYSTEM**

- Spare Inputs (x4) / Outputs (x4)
- Battery Disconnect Switch

#### **GENERATOR SET**

- Demand Response Rating
- GenLink<sup>®</sup> Communications Software (English Only)
- Extended Factory Testing (3-Phase Only)
- 12 Position Load Center
- Vapor Recovery Heater

#### ENCLOSURE

- Standard Enclosure
- Level 1 Sound Attenuation
- Level 2 Sound Attenuation
- Level 2 Sound Attenuation with Motorized Dampers
- Steel Enclosure
- Aluminum Enclosure
- Up to 200 MPH Wind Load Rating\*
- AC/DC Enclosure Lighting Kit
- Enclosure Ambient Heaters
- Door Alarm Switch

# DEMAND RESPONSE READY

#### **CONTROL SYSTEM**

- NFPA 110 Compliant 21-Light Remote Annunciator
- Remote Relay Assembly (8 or 16)
- Oil Temperature Sender with Alarm
- Remote E-Stop (Break Glass-Type, Surface Mount)
- Remote E-Stop (Red Mushroom-Type, Surface Mount)
- Remote E-Stop (Red Mushroom-Type, Flush Mount)
- Remote Communication Modem
- 10A Run Relay
- Ground Fault Indication and Protection Functions
- 120V GFCI and 240V Outlet
- $\circ~$  100 DB Alarm Horn

#### WARRANTY (Standby Gensets Only)

- 2 Year Extended Limited Warranty
- 5 Year Limited Warranty
- O 5 Year Extended Limited Warranty
- 7 Year Extended Limited Warranty
- 10 Year Extended Limited Warranty

#### **GENERATOR SET**

- Special Testing
- Battery Box

# SG200 | 14.2L | 200 kW INDUSTRIAL SPARK-IGNITED GENERATOR SET

EPA Certified Stationary Emergency

# **APPLICATION AND ENGINEERING DATA**

# **DEMAND RESPONSE READY**

INDUSTRIAL

#### **ENGINE SPECIFICATIONS**

#### General

Make	Generac
Cylinder #	6
Туре	In-line
Displacement - L (Cu In)	14.17 (864.71)
Bore - mm (in)	135 (5.31)
Stroke - mm (in)	165 (6.50)
Compression Ratio	9.5:1
Intake Air Method	Turbocharged/Aftercooled
Number of Main Bearings	7
Connecting Rods	Carbon Steel
Cylinder Head	Cast Iron GT250, OHV
Cylinder Liners	Ductile Iron
Ignition	Altronic CD1
Piston Type	Aluminum
Crankshaft Type	Ductile Iron
Lifter Type	Solid
Intake Valve Material	Special Heat- Resistant Steel
Exhaust Valve Material	High Temp Alloy Steel
Hardened Valve Seats	High Temp Alloy Steel

Recovery

**GENERAC**<sup>®</sup>

#### Engine Electrical System

Cooling System

System Voltage	24 VDC	
Battery Charger Alternator	Standard	
Battery Size	See Battery Index 0161970SBY	
Battery Voltage	(2) - 12 VDC	
Ground Polarity	Negative	

#### Engine Governing

Governor	Electronic
Frequency Regulation (Steady State)	±0.25%

#### Lubrication System

Oil Pump Type	Gear
Oil Filter Type	Twin Full-flow with Intercooler
Crankcase Capacity - L (qts)	34.3 (36.2)

#### **ALTERNATOR SPECIFICATIONS**

Standard Model	Generac 520 mm				
Poles	4				
Field Type	Revolving				
Insulation Class - Rotor	Н				
Insulation Class - Stator	Н				
Total Harmonic Distortion	<5% (3 Phase)				
Telephone Interference Factor (TIF)	<50				

Standard Excitation	Permanent Magnet
Bearings	Single Sealed
Coupling	Direct, Flexible Disc
Prototype Short Circuit Test	Yes
Voltage Regulator Type	Full Digital
Number of Sensed Phases	All
Regulation Accuracy (Steady State)	±0.25%

# SPEC SHEET



## **OPERATING DATA**

#### **DEMAND RESPONSE READY**

#### **POWER RATINGS**

	Standby/Demand Response				
Single-Phase 120/240VAC @1.0pf	200 kW	Amps: 833			
Three-Phase 120/208 VAC @0.8pf	200 kW	Amps: 694			
Three-Phase 120/240 VAC @0.8pf	200 kW	Amps: 601			
Three-Phase 277/480 VAC @0.8pf	200 kW	Amps: 301			
Three-Phase 346/600 VAC @0.8pf	200 kW	Amps: 241			

#### **STARTING CAPABILITIES (sKVA)**

sKVA vs. Voltage Dip															
480 VAC									208/	240 VAC					
Alternator	kW	10%	15%	20%	25%	30%	35%	Alternator	kW	10%	15%	20%	25%	30%	35%
Standard	200	187	280	373	467	560	653	Standard	200	140	210	280	350	420	490
Upsize 1	250	263	395	527	658	790	922	Upsize 1	250	197	296	395	494	593	692
Upsize 2	300	303	454	605	757	908	1,059	Upsize 2	300	227	341	454	568	681	794

#### **FUEL CONSUMPTION RATES\***

Natural Gas – ft <sup>3</sup> /hr (m <sup>3</sup> /hr)				
Percent Load	Standby			
25%	900 (25.5)			
50%	1,543 (43.7)			
75%	2,083 (59.0)			
100%	2,571 (72.8)			
* Eval auguly installation must accommodate fuel consumption rates at 100% load				

<sup>6</sup> Fuel supply installation must accommodate fuel consumption rates at 100% load.

#### COOLING

		Standby
Air Flow (inlet air combustion and radiator)	ft <sup>3</sup> /min (m <sup>3</sup> /min)	9,432 (267)
Coolant Flow per Minute	gal/min (l/min)	119 (450)
Coolant System Capacity	gal (I)	10 (37.9)
Heat Rejection to Coolant	BTU/hr	670,280
Inlet Air	cfm (m <sup>3</sup> /min)	9,000 (255)
Maximum Operating Air Temperature on Radiator	°F (°C)	122 (50)
Maximum Operating Ambient Temperature (Before Derate)	See Bulletir	n 0199270SSD
Maximum Radiator Backpressure	in H <sub>2</sub> 0	0.5

#### **COMBUSTION AIR REQUIREMENTS**

				Standby		
			Flow at Rated Power cfm (m <sup>3</sup> /min)	432 (12.2)	-	
ENGINE			EXHAUST			
		Standby				Standby
Rated Engine Speed	rpm	1,800	Exhaust Flow (Rated C	)utput)	cfm (m <sup>3</sup> /min)	1,499 (42.4)
Horsepower at Rated kW**	hp	304	Maximum Exhaust Ba	ckpressure	inHg (kPa)	0.75 (2.5)
Piston Speed	ft/min	1,949	Exhaust Temp (Rated	Output - Post Silencer)	°F (°C)	1,384 (751)
BMEP	psi	155	Exhaust Size Outlet		in (mm)	3.5 (88.9) I.D. Flex (No Silencer)

\*\* Refer to "Emissions Data Sheet" for maximum bHP for EPA and SCAQMD permitting purposes.

Deration – Operational characteristics consider maximum ambient conditions. Derate factors may apply under atypical site conditions.

Please consult a Generac Power Systems Industrial Dealer for additional details. All performance ratings in accordance with ISO3046, BS5514, ISO8528 and DIN6271 standards. Standby - See Bulletin 0187500SSB

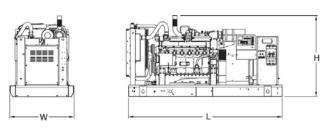
Demand Response - See Bulletin 10000018250

Prime - See Bulletin 0187510SSB

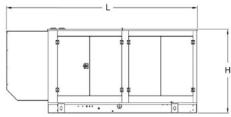
# **DIMENSIONS AND WEIGHTS\***

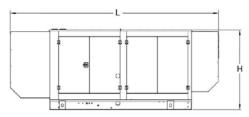
## **DEMAND RESPONSE READY**


INDUSTRIAL

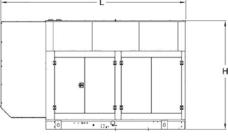












## **OPEN SET (Includes Exhaust Flex)**

L x W x H in (mm) 127.95 (3,250) x 53.43 (1,344.5) x 67.37 (1,711.2) Weight lbs (kg) 5,460 (2,477)

GENERAC

#### **STANDARD ENCLOSURE**

L x W x H in (mm)	153.89 (3,909) x 52.73 (1,339.3) x 69.67 (1,769.6)
Weight Ibs (kg)	Steel: 6,440 (2,921) Aluminum: 5,974 (2,710)

## **LEVEL 1 ACOUSTIC ENCLOSURE**

L x W x H in (mm)	180.11 (4,574.7) x 52.73 (1,339.3) x 69.67 (1,769.6)
Weight Ibs (kg)	Steel: 6,744 (3,059) Aluminum: 6,104 (2,769)

#### **LEVEL 2 ACOUSTIC ENCLOSURE**

L x W x H in (mm)	154.45 (3,922.9) x 53.96 (1,370.6) x 93.40 (2,372.3)
-------------------	--

Weight lbs (kg)

Steel: 6,980 (3,166) Aluminum: 6,206 (2,815)

\* All measurements are approximate and for estimation purposes only.

YOUR FACTORY RECOGNIZED GENERAC INDUSTRIAL DEALER

6 of 6

Specification characteristics may change without notice. Dimensions and weights are for preliminary purposes only. Please consult a Generac Power Systems Industrial Dealer for detailed installation drawings.